LM

feel the difference

LMProPower PLEASANTLY Ultrasonics and Air Polishing

THREE ATBREES of excelence

RGONOMICS

LM-Dental has always considered ergonomics as one of the main points when designing dental instruments.

In LM-ProPower our devotion shows in the miscellany of high-quality elements, constituting a multifaceted power tool engineered to meet the needs of modern day dentistry. ECONOMICS

For us, settling for mediocrity is not an option. Due to features designed to reduce the need of costly accessories, LM-ProPower stands for two qualities often considered as opposite extremes – economics and excellence.

HYGIENE

Cleanliness plays a great role in all the areas of health care, dentistry being no exception. LM-ProPower's high standard of hygiene is obtained through design that emphasizes autoclavability and easy, automated cleaning functions.

LME

IF

LM-PROPOWER DEVICES	4
ULTRASONIC TREATMENT	8
AIR POLISHING TREATMENT	18
TECHNICAL SPECIFICATION	26

LM-PROPOWER DEVICES LEDing the way

UltraLED

LM-ProPower UltraLED is the ultimate tool for ultrasonic treatment. Due to its wide power range and a variety of tips, the scaler is remarkably adjustable for all treatments. The UltraLED is designed to meet the needs of demanding professionals, still valuing patient comfort. LM-ProPower UltraLED is also available as built-in version for your dental unit.

AirLED

LM-ProPower AirLED is the world's first ever polisher with light. The powerful LED lights and precise powder jet ensure reliable and continuous operation, making the polisher a perfect cleaning tool for the diverse areas of dentistry. LM-ProPower AirLED is also available as built-in version for your dental unit.

CombiLED

LM-ProPower CombiLED conjoins the various features of the AirLED and the UltraLED into one versatile appliance that can be used for a wide range of ultrasonic and polishing treatments. It is an ultimate and undisputed power tool for upgrading your working environment to a new level of quality.

LM-ProPower UltraLED and AirLED are also available as built-in versions for your dental unit.





SLCONE LM-ERGOGRIPS Exchangeable and autoclavable

LM-ErgoGrip silicone handles guarantee a comfortable, non-slip grip and good tactile sensitivity. ErgoGrips are removable and autoclavable, disposing of the need for buying several expensive handpieces. The well-balanced handpiece causes less strain on clinicians' hand providing exceptional ergonomics. LM-ErgoGrip Focus LED handles are available with a selection of bright colours.

LM-ErgoGrip Focus LED, colours: lime LM 10099A, blue LM 10099B, lilac LM 10099C, dark grey LM 10099D, dark blue 10099E, pink LM 10099F, light grey LM 10099G.

Choose synergy

Complementary instrumentation enables easier and effective procedures. LM-Dental is the first manufacturer in the world to offer high-quality tools for both manual and mechanical instrumentation. Choosing an optimal combination of hand instruments, ultrasonics and air polishing guarantees the best possible treatment results.



LM synergy in action!

Scan the QR code to see a full periodontal treatment making the most of hand instrumentation, ultrasonics and air polishing.



Superior visibility with LED LIGHTS

- Optimised light angle
 better focus, concentrated light
- Two lens options
 LM-ErgoGrip LED and Focus LED
- Six light sources even distribution of the light
- The most powerful LED lights in the market (70 000 lux)

The LED light generates no heat in the handpiece and lasts for 100 000 hours (30 years). It illuminates the treatment area effectively and guarantees good visibility even through water or powder spray. The optimised colour temperature of the light (white–blue colour) creates a good contrast, making calculus and stains more visible.

Dynamic FOOT PEDAL

Turn the LED light on and off for diagnostics, control the working power within the chosen working mode, use the special water jet teeth cleaning function in polishing and the irrigation function in scaling with the pedal. Leave your hands free for treating the patient.

Easy-to-use TOUCH PANEL

LM-ProPower's uncomplicated control board simplifies the ultrasonic treatment and cleaning processes, allowing you to focus on the essential. Power is adjusted via working mode buttons on the board, each marked with icons similar to the ones on tips. The builtin cleaning system assures a high level of hygiene. It is activated by pressing just one button.

ProPone

ERGONOMICS & HYGIENE all in one



First-class HANDPIECE ERGONOMICS

LM-ProPower's handpieces are equipped with impressive LED lights that effectively illuminate the treatment area, providing optimal visibility and reducing eye strain.

A comfortable, non-slip grip is attained with the exchangeable LM-ErgoGrip silicone covers. The autoclavable handpieces have smooth outer surface making them easy to clean and wipe. In the ultrasonic handpiece the water regulation is embedded, allowing easy and quick adjustment of spray.

LM-ErgoGrip LED with wide ring lens and LM-ErgoGrip Focus LED with focused lens both guarantee a comfortable, non-slip grip and good tactile sensitivity. The soft material dampens the vibrations and keeps your hands warm, preventing Carpal Tunnel Syndrome and blood circulation problems. ErgoGrips are removable and autoclavable, disposing of the need for buying several expensive handpieces. A few ErgoGrips will keep your practise running effectively patient after patient.

Quick-connect CONTAINERS

Easily changeable transparent medicament, water and powder containers are attached to the body of the device. The upright positioning of the containers avoids leakage problems and filling levels of liquid and powder are always clearly visible. The internal water system and sterile option with LM-SteriKit guarantee premium hygiene.

ALL INCLUSIVE

LM-ProPower is ready to perform upon arrival. The IntroKit contains everything needed for continuous operation:

LM-UltraLED:

3 ErgoGrips (blue), 3 ultrasonic tips, 3 torque tip wrenches

LM-AirLED: 3 ErgoGrips (blue), 2 nozzles, 250 g Sodium Bicarbonate powder

LM-CombiLED: IntroKit includes all of the above

LMProPower UltraLED

ULTRASONICS BEYOND TRADITIONAL

The features of the piezo electronic LM-ProPower UltraLED extend to all the areas of ultrasonic treatments. Its wide power range and a vast array of tips make it extremely adjustable for every procedure. This multi-purpose device offers ultrasonic solutions not only for traditional scaling but also for endodontics, apical surgery including sterile treatments, implantology and restorative treatments.



MODERN PIEZO TECHNOLOGY for efficiency and comfort

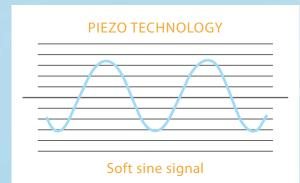
LM-ProPower piezo scaler has the ultimate power with a delicate touch. It provides you as a clinician with an effective treatment and for your patient painless dental care.

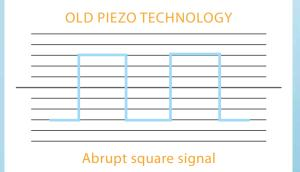
In devices with piezo-electric technology, the tip moves in a back-and-forth motion with better control than in older magnetostrictive technology that vibrates the tip more randomly. Piezo allows you to use the tip in a similar way as a curette – the sides of the tip remove calculus just like the edges of a curette – but with higher efficiency. By moving the tip along the side of a tooth you can direct the vibration right onto the calculus without knocking the enamel or cementum.

A treatment that causes no pain

Our piezo technology produces a soft shaped sine wave signal which gives a painless ultrasonic instrumentation to the patient and prevents the irritation caused by an aggressive power output of an abrupt square signal used in less advanced devices. This results in greater patient convenience.

The intelligent feedback electronics automatically sense the working load on the tip and regulate power output.





Clinical indications for ultrasonic treatment

Prophylaxis & Periodontology	Scaling
	Removal of stains and plaque
Restoration	Minimally invasive excavation
	Amalgam condensation
Endodontics	Removal of dentin in pulp chambers
	Finding and widening orifices
	Preparing canals
	Removal of broken instruments
	Cleaning of canals
Apical surgery (sterile option available)	Opening and clearing of the root
Prosthetics / Implantology	Implant maintenance
	Removal of crowns and inlays
	Application of thixotropic cementation



Sterile solutions

LM-ProPower SteriLED handpiece is a quick and easy solution for sterile ultrasonic treatments. It features superior ergonomics and the liquid supply can be added directly on the handpiece with no extra components. The handpiece is compatible with the normal range of LM tips which enables numerous sterile and medicament applications in periodontics and endodontics.

LM-ProPower SteriKit is safe and reliable sterile system that bypasses the current water supply completely. The pressurised irrigation system allows easy and cost-efficient installation. All LM-ProPower ultrasonic devices can be upgraded with the SteriKit.



LM-DuraGradeMAX tips

High wear resistance is one of the most important properties of ultrasonic tips. Resulting from advanced material technological research, improved thermomechanical heat treatments, controlled gas atmosphere and cryogenic processing the LM-DuraGradeMAX super steel used in all LM tips represents the ultimate in the field of metallurgy. According to independent studies, LM-DuraGradeMAX has absolutely the best wear resistance on the market.

Optimum power for treatments

LM-ProPower's working mode coding is marked on every tip with a symbol corresponding to the ones on the devices control board. Choosing the right working mode for the tip used will set the maximum power limit to the recommended level.

Scaling

Scaling is precision work. Proper ultrasonic instrument selection is of primary importance in achieving complete periodontal debriment. Our wide variety of tips gives you the freedom to choose.



Universal tip wrench

LM 10089S



Max

Max

Max

40%

Torque tip wrench LM 10088S

Heavy calculus removal

SCALING	PE-31 LM 100131	Used for lingual, buccal and approximal supragingival scaling.	
	PE-32 LM 100132	Used for lingual and buccal supragingival scaling.	
	PE-39 LM 100139	Used for universal, lingual and buccal supragingival scaling.	
	PE-41A LM 100141A	Used for universal, lingual and buccal supragingival scaling.	

Universal

SCALING	PE-37 LM 100137	Universal tip especially developed for subgingival scaling, furcations, supragingival fine scaling and spot removal.	
	PE-37L LM 100137L	Universal tip for subgingival scaling, furcations, supragingival fine scaling and spot removal. Tip angled to left for better access to furcations.	
	PE-37R LM 100137R	Universal tip for subgingival scaling, furcations, supragingival fine scaling and spot removal. Tip angled to right for better access to furcations.	
	PE-41P LM 100141P	Used for universal, lingual and buccal supragingival scaling. Can also be used for shallow pockets.	
	PE-41AF LM 100141AF	Used for approximal supragingival scaling. Also suitable for lingual and buccal scaling.	



Used for lingual, buccal and approximal supragingival scaling.

Clinician's favourite

Periodontics

ren	odontics		
SCALING	PE-33 LM 100133	Used for subgingival scaling and furcations.	
	PE-33L LM 100133L	Used for subgingival scaling and furcations. Tip angled to left for better access to furcations.	
	PE-33R LM 100133R	Used for subgingival scaling and furcations. Tip angled to right for better access to furcations.	
	PE-38 LM 100138	Used for lingual and buccal subgingival scaling and furcations. Also suitable for supragingival fine scaling and spot removal.	
	PE-38L LM 100138L	Used for subgingival scaling and furcations. Also suitable for supragingival fine scaling and spot removal. Tip angled to left for better access to furcations.	
	PE-38R LM 100138R	Used for subgingival scaling and furcations. Also suitable for supragingival fine scaling and spot removal. Tip angled to right for better access to furcations.	
	PE-40 LM 100140	Used for deeper lingual and buccal subgingival scaling. Also suitable for supragingival fine scaling and spot removal.	
	PE-40L LM 100140L	Used for deeper subgingival scaling and molar furcations. Tip angled to left for better access to furcations.	
	PE-40R LM 100140R	Used for deeper subgingival scaling and molar furcations. Tip angled to right for better access to furcations.	
	PE-40H LM 100140H	Used for deeper subgingival scaling. Especially suitable for lingual scaling of incisors.	¥
	PE-40HS LM 100140HS	 Universal tip for supra- and subgingival scaling. Similar to PE-40H tip, but with a slimmer shape. The new thinner design enables better reachability into approximal spaces and deeper peri- odontal pockets.	¥
	PE-41PS LM 100141PS	Used for deeper lingual and buccal subgingival scaling. Also suitable for supragingival fine scaling and spot removal.	
Imp	lant maintenance		
SCALING	IM-1 LM 1001301	 Used on implants for the removal of calculus on fixtures, abutments and crowns. The working end is coated with PEEK© material to avoid damaging or discolouring the implant. Used together with the instrument holders IH-1 or IH-2.	

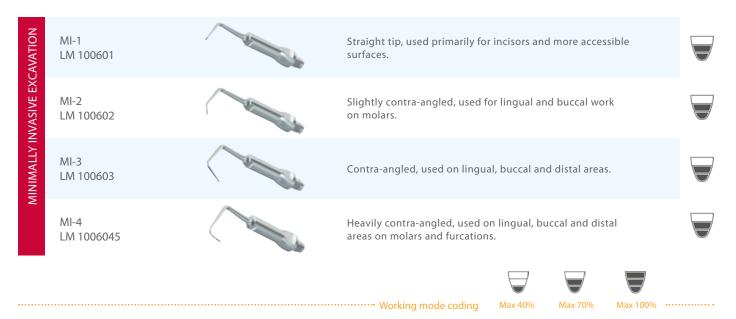
IM-2 LM 100102 Sam acce the i

Same design as IM-1, but the working end is angulated for better access to difficult-to-reach surfaces. Used together with the instrument holders IH-1 or IH-2.



Minimally invasive excavation

With the aid of diamond-coated ultrasonic tips small preparations can be carried out without the unnecessary removal of the surrounding tooth substance. The tips can also easily be used for crown margins and cleaning fissures. The small diameter of the tips make them very suitable for treating children and the low noise level in comparison with rotating instruments is especially appreciated by nervous patients.



Endodontics

Ultrasonic tips can be utilised in many areas in endodontics. They are truly excellent in the removal of posts, the removal of dentin in pulp chambers, finding and widening orifices, preparing canals, removing broken instruments and cleaning prepared canals.

Caution! All endodontic tips are extremely sensitive and if not used correctly or with too much power or force they are subject to breakage. Do not exceed recommended working mode and always place the tip on the tooth surface before turning on the power.

Pulp chamber


ENDODONTICS	EN-1 LM 100201	Ball shaped tip used for the removal of crowns, bridges and a variety of posts set with various cementing agents. The tip is placed against the post and then moved in a circular fashion to remove it.	A
ENDO	EN-2 LM 100202	Flat and round diamond-coated surface on the tip. Used for planing attached pulp stones from the pulp chamber floor. Compared to rotating instruments the risk of perforating the tooth is small.	A
	EN-3 LM 100203	All-purpose, conical and diamond-coated tip primarily used in the pulp chamber for removing pulp stones, dentin and old fillings. Also for finding hidden openings.	
	EN-4 LM 100204	Round diamond-coated tip for removing gross dentin, for moving access line angles, for cutting a groove in the mesial access wall to drop into the second mesial-buccal canal (MB2) systems, and for quickly and carefully unroofing pulp chambers.	
	EN-12 LM 100212	Flat and diamond-coated tip. Used in the pulp chamber for removing pulp stones and also for removal of dentin and old fillings. Compared to rotating instruments the risk of perforating the tooth is small.	A

Canal preparation

EN-5 LM 100205




Used in the coronal and apical part of root canals. Amongst other things the tip can be used to trephine around posts, widen calcified canals, remove hard fillings and broken instrumens and other intra-canal obstructions.



Removal of broken instruments

Tips EN-9, EN-10 and EN-11 are made of titanium and have no diamond coating. They hold a bend if applied forcefully. Titanium tips cut evenly and have an exceptional tactile sense. The small diameter makes them suitable for use in the apical part of root canals. Primary area of use is to isolate and remove broken instruments. Even broken instruments that are firmly stuck in the apical part of the root can often be removed by ultrasonic vibrations. Used in the mid and apical part of a root with illumination and magnification.



File and instrument holders

FH-1, FH-2 and FH-3 are holders for hand files. By using the hand file in a fluidfilled root canal the ultrasonic vibrations clean the canal very efficiently. The resulting cavitation effect gives a proven high degree of cleanliness.



Wrench for file holders

LM 10087

File and instrument holders

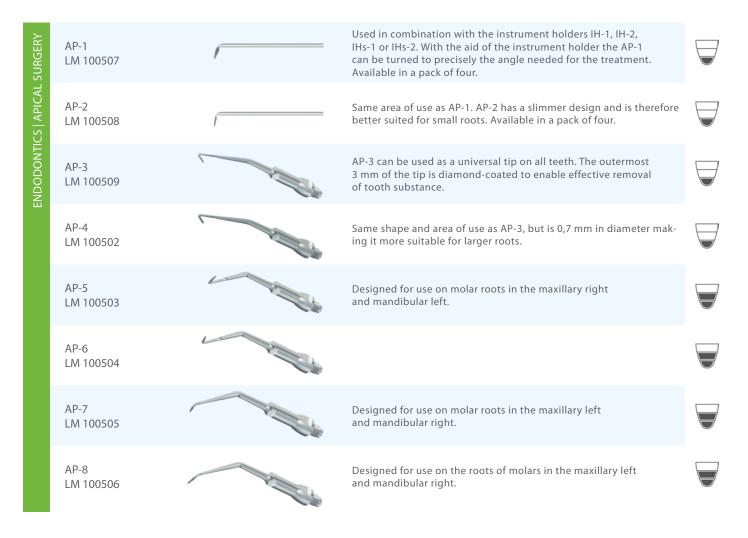


Holder for implant maintenance tips and AP-1 and AP-2 tips for apical surgery. Can also be used with endosonic files and other instruments with a diameter of 0.8 mm. 125° angle. Working mode coding: See chosen instrument

IH-2 has the same shape and area of use as IH-1. 100° angle. Working mode coding: See chosen instrument

Endodontics | Apical surgery

The diamond-coated tips are used for opening and clearing the root when doing apical surgery. The long necks of the tips give excellent visibility and the ultrasonic vibrations in combination with the diamond coating give a higher degree of tactility and precision compared to rotating instruments.



Endodontics | Sterile apical surgery

Tips that allow sterile apical surgery. Treatment can be done with sterile water or desinfectants. The diamond-coated tips are used for opening and clearing the root. The long necks of the tips give excellent visibility and the ultrasonic vibrations in combination with the diamond coating give a higher degree of tactility and precision compared to rotating instruments.

ENDODONTICS STERILE APICAL SURGERY	APs-3 LM 100803	Tip for sterile treatment. Used a The outermost 3 mm of the tip effective removal of tooth subs	is diamonc			F	
	APs-4 LM 100804	Tip for sterile treatment. Same : 0.7 mm in diameter making it n roots.			s AP-3s, but	is F	
NTICS STE	APs-5 LM 100805	Designed for sterile treatment of and mandibular left.	of molar ro	ots in the ma	axillary right	F	
ENDODO	APs-6 LM 100806	Designed for sterile treatment of and mandibular left.	of molar ro	ots in the ma	axillary right	F	
	APs-7 LM 100807	Designed for sterile treatment of and mandibular right.	of molar ro	ots in the ma	axillary left	F	
	APs-8 LM 100808	Designed for sterile treatment of the maxillary left and mandibul		r roots of mo	plars in	F	
	IHs-1 LM 100801	Sterile instrument holder for us for apical surgery. Can also be u and other instruments with a d	used for en	dosonic files			
	IHs-2 LM 100802	Same shape and area of use as	IHs-1.				
		 ··········· Working mode coding	Max 40%	Max 70%	Max 100%		
		5 S S S S S S S S S S S S S S S S S S S					

Special purpose

Ultrasonic technology can today be used for much more than just scaling and endodontics. Ultrasonic tips can be used to remove crowns, for amalgam condensation and for the application of thixotropic cementation.

SPECIAL PURPOSE	SP-34 LM 100734	Used for removing crowns and inlays.	T
SPECIAL	SP-34S LM 100734S	Same shape and area of use as SP-34, but with a smaller diameter to make inaccessible areas reachable.	
	SP-35 LM 100735	Used for amalgam condensation.	
	SP-35A LM 100735A	Used for applying thixotropic cementation together with crowns and inlays. The extremity of the tip is covered in plastic so does not damage the crown or inlay.	
	SP-35B LM 100735B	Same shape and area of use as SP-35A, but with a considerably more open angle.	
	SP-35C LM 100735C	Same shape and area of use as SP-35B, but with a considerably more open angle.	



LEASANTLY PURE LMProPower AirLED

COMPLETE AIR POLISHING FOR PERIO

LM-ProPower AirLED's premium features make it a perfect cleaning tool for professional dental care. The combination of several nozzles both for supra-and subgingival politicing, a constant precise powder jet and the powerful LED light raise the only polisher in the world with light to a level that has never been reached before.

The AirLED provides superb visibility in diagnostics of discolouring and status. Its focused powder spray, adjustable power range and the ergonomic handpiece create perfect conditions for achieving the best polishing effect. The transparent, detachable powder container on the side of the device makes controlling of the filling level easy.

SUPRA GINGIVAL ARPOLISHING for the removal of biofilm & stains

Supragingival air polishing

Supragingival treatment with an air polisher is an effective method for prophylaxis treatment and in periodontal maintenance care. Air polisher removes supragingival biofilm, extrinsic plaque and stains safely and precisely. It does not harm the tooth surface or gingiva when used with care and with correct powders.

Clinical indications for air polishing

Diagnostics	Cleaning before examination
Prophylaxis & Periodontology	Removal of stains and plaque
	Cleaning prior placement of fissure sealants
Restoration	Cleaning before etching
Prosthetics / Implantology	Implant maintenance
	Cleaning natural teeth before choosing the shade for the prosthesis
Aesthetics	Cleaning before bleaching
Orthodontics	Cleaning before bonding
	Cleaning cemented bands and brackets

Air polishing offers a fast and painless method for patients

Two differently designed supragingival nozzles are comparable with LM-AirLED and LM-CombiLED device. Clinician can choose between universal or hooked nozzle depending of their clinical need. The LM-AirLED has a significantly narrower jet compared with other competing devices and is easy to target into the treatment area reducing the risks for soft tissue damage. Nozzles have a non-clogging construction that keeps water and powder separate to the the last second.

Supragingival air polishing can be done with LM-Calcium Carbonate and LM-Sodium Bicarbonate -powders. Both powders have a good purifying effect on tooth enamel.



SUB GINGIVAL ARPOLISHING for the removal of biofilm

Subgingival air polishing

Subgingival air polishing is a safe and effective method for biofilm removal and dissolution. With a specially designed sub nozzle it is easy to access deep periodontal pockets and furcations. Subgingival air polishing treatment is useful in prophylaxis and maintenance therapy. For implant therapy, air polishing provides a perfect solution which is gentle yet powerful.

Clinical indications for air polishing

UBGINGIV

Periodontology Implantology

Removal and dissolution of biofilm Maintenance therapy

Easy access with LM-Sub A nozzle

The removal of subgingival biofilm has to be done regularly since the biofilm formation occurs rapidly. To help this frequently done subgingival cleaning, LM-Sub A nozzle was invented. This is uniquely designed for subgingival treatment. It has an universal design which allows clinicians to work in all sides in dental arch without changing the nozzle. The LM-Sub A nozzle has a lasermarked WHO-scale on it which helps to keep on track the depth of the gingival pocket while cleaning. The tip of the nozzle is shaped very slim.

The nozzle construction has two issues for the jet spray on each side. The holes are situated on the sides of the tip and the direction of the flow is angulated towards the tooth and tissue. This makes it more atraumatic than nozzles with horizontal flow. The LM-Sub A nozzle tip is also conically shaped in the end so it has an easier and less traumatic access into the periodontal pocket. The nozzle tip has a lower flow than generally used in supragingivally.

In subgingival treatment, the only powder that can be used is Glycine. Glycine powder effectively removes biofilm from root surface and is proved to be a safe method. It is also proven that the gingiva remains intact following the glycine treatment. Glycine powder leaves a fresh taste and clean feeling for the patient.



Exclusive and slim LM-Sub A nozzle

- Universal nozzle design enables access to all places in dental arch
- Two issue structure cleanse effectively furcations
- Non-clogging construction

LM-Sub A nozzle, universal: LM 15611061



Upgrade your air polisher with LM-ProPower SubKit including one LM-Sub A nozzle, lime ErgoGrip Focus LED, powder container and Glycine powder.

LM-ProPower SubKit: LM 15611071

PLEASANTLY PURE



LM-Sodium B

An effective and reliable Sodium Bicarbonate powder for heavy stain and plaque removal from intact enamel surfaces. LM-Sodium Bicarbonate has a natural Xylitol-sweetener added which makes the taste even more fresh.

LM-Sodium B Lemon (4 x 250 g): LM 10076SL LM-Sodium B Spearmint (4 x 250 g): LM 10076SS LM-Sodium B Black Raspberry (4 x 250 g): 10076SB LM-Sodium B Cherry (4 x 250 g): 10076SC LM-Sodium B Neutral (4 x 250 g): 10076CN LM-Sodium B mix* (4 x 250 g): LM 10076SMIX *lemon, cherry, spearmint, black raspberry

For all periodontal polishing with great flavours

The LM air polishing powder range consists of Sodium Bicarbonate and Calcium Carbonate powders for supragingival periodontal therapy and gentler Glycine for subgingival use. For added patient comfort the Sodium Bicarbonate powders are available in five delicious flavours; lemon, black raspberry, spearmint, cherry and neutral. All of them sweetened with natural Xylitol for even more pleasant taste.



SUPRAGINGIVAL

LM-Calcium C

Calcium Carbonate powder includes spherical shaped particles also known as "pearls". This effective yet gentle powder suits for supragingival cleaning of enamel. It has a neutral, sweet taste which is easily accepted by the patients. It is a sodium free powder.

LM-Calcium C Neutral (4 x 250 g): LM 10076CN

LM-Glycine

For subgingival biofilm removal a sensitive Glycine powder is recommended. Glycine consist of very fine, sound particles which don't harm tooth surfaces or gingiva. This feature makes it an ideal powder for deep subgingival pockets and gingival margins.

LM-Glycine Neutral: LM 10076GN Glycine is also included in the LM-SubKit: LM 15611071

TECHNICAL SPECIFICATION LMProPower

Manufacturer: LM-Instruments Oy | PL 88 (Norrbyn rantatie 8) | FI-21601 Parainen, FINLAND | CS

LM-ProPower CombiLED

LM-ProPower CombiLED

LM 10075 (liquid dispenser, IntroKit) ... LM 10074 (tap water connector, IntroKit)

LxWxH	270 x 140 x 165 mm (without bottle and powder container)
Weight	3400 g
Voltage	100 Vac, 50–60 Hz 115 Vac, 50–60 Hz 230 Vac, 50–60 Hz
Power cord	Separate with protective earthed plug
Power consumption	Max. 40 VA
Scaler power consumption	Max. 24 VA
Scaler power output	Max. 10 W (24–28 kHz, automatic tuning)
Water supply pressure	1–10 bar (0,1–1,0 MPa, 14,5–145 PSI) with external water supply
Water consumption	10–50 ml/min
Bottle volume	500 ml (internal water supply)
Air supply pressure	4 - 10 bar (0,4 - 1,0 MPa, 58 - 145 PSI)
Air consumption	Max. 20 l/min
Powder container capacity	40 g





LM-ProPower UltraLED

LM-ProPower UltraLED	LM 100751 (liquid dispenser, IntroKit) LM 100741 (tap water connector, IntroKit)
LxWxH	270 x 140 x 165 mm (without bottle and powder container)
Weight	2900 g
Voltage	100 Vac, 50–60 Hz 115 Vac, 50–60 Hz 230 Vac, 50–60 Hz
Power cord	Separate with protective earthed plug
Power consumption	Max. 40 VA
Scaler power consumption	Max. 24 VA
Scaler power output	Max. 10 W (24–28 kHz, automatic tuning)
Water supply pressure	1–10 bar (0,1–1,0 MPa, 14,5–145 PSI) with external water supply
Water consumption	10–50 ml/min
Bottle volume	500 ml (internal water supply)





LM-ProPower AirLED

LM-ProPower AirLED	LM 100732 (liquid dispenser, IntroKit) LM 100722 (tap water connector, IntroKit)	
L×W×H	270 x 140 x 165 mm (without bottle and powder container)	
Weight	3200 g	
Voltage	100 Vac, 50–60 Hz 115 Vac, 50–60 Hz 230 Vac, 50–60 Hz	
Power cord	Separate with protective earthed plug	
Power consumption	Max. 40 VA	
Water supply pressure	1–10 bar (0,1–1,0 MPa, 14,5–145 PSI) with external water supply	
Water consumption	10–50 ml/min	
Bottle volume	500 ml (internal water supply)	
Air supply pressure	4 - 10 bar (0,4 - 1,0 MPa, 58 - 145 PSI)	
Air consumption	Max. 20 l/min	
Powder container capacity	40 g	







For the last 40 years, LM has been the pioneer in ergonomic and complementary instrumentation. We are the strong market leader in the Nordic countries, producing and developing innovative solutions for dental professionals all around the world. Above all, we are recognized for both manual and mechanical tools that combine effective, practical and ergonomic qualities, which – in the competent hands of dental professionals – guarantee the best clinical results.

Scan the QR code to search for your nearest distributor.



LMDental

LM-Instruments Oy PL 88 (Norrbyn rantatie 8) FI-21601 Parainen Finland Tel. +358 2 4546 400 Fax +358 2 4546 444 info@Im-dental.com www.Im-dental.com